SOLOMON ISLANDS NATIONAL AQUACULTURE MANAGEMENT AND DEVELOPMENT PLAN 2018–2023

1



Ministry of Fisheries and Marine Resources Honiara, Solomon Islands September 2018

SOLOMON ISLANDS NATIONAL AQUACULTURE MANAGEMENT AND DEVELOPMENT PLAN 2018–2023



Ministry of Fisheries and Marine Resources Honiara, Solomon Islands



Noumea, New Caledonia, September 2018 © Solomon Islands Ministry of Fisheries and Marine Resources (MFMR),

Pacific Community (SPC) 2018

All rights for commercial/for profit reproduction or translation, in any form, reserved. The Solomon Islands Ministry of Fisheries and Marine Resources and SPC authorises the partial reproduction or translation of this material for scientific, educational or research purposes, provided that the Solomon Islands Ministry of Fisheries and Marine Resources, SPC and the source document are properly acknowledged. Permission to reproduce the document and/or translate in whole, in any form, whether for commercial/for profit or non-profit purposes, must be requested in writing. Original SPC artwork may not be altered or separately published without permission.

Original text: English Pacific Community Cataloguing-in-publication data

Solomon Islands national aquaculture management and development plan 2018–2023 / Solomon Islands Ministry of Fisheries and Marine Resources

- 1. Aquaculture Planning Solomon Islands.
- 2. Aquaculture Management Solomon Islands.
- 3. Aquaculture industry Solomon Islands.
- 4. Aquaculture Research Solomon Islands.
- 5. Aquatic ecology Solomon Islands.
- 6. Aquatic biology Solomon Islands.

I. Title II. Solomon Islands. Ministry of Fisheries and Marine Resources III. Pacific Community

639.8099593

AACR2

ISBN: 978-982-00-1149-6

www.spc.int

CONTENTS

ABBREVIATIONS AND ACRONYMS	iv
FOREWORD	v
APPROVAL	vi
EXECUTIVE SUMMARY	1
PART 1: Preliminary information	2
1.1 Context and purpose	
1.2 Scope	
1.4 Institutional, legislative and policy framework	
PART 2: Management and development objectives and strategies	3
PART 3: Management measures	5
3.1 Authorisation	5
3.1.1 Licensing	5
3.1.2 Fees	5
3.2 Reporting	5
3.3 Environmental management	5
PART 4: Criteria for selection of aquaculture commodities	6
PART 5: Overview of aquaculture development in Solomon Islands	8
5.1 Brief history of aquaculture in Solomon Islands	8
5.2 Opportunities and constraints of aquaculture development in Solomon Islands	9
5.3 Sector review: High priority commodities	9
5.3.1 Key prioritised development commodities	9
5.3.2 Potential development commodities	15
PART 6: Amendment and review	20
PART 7: Implementation plan	20
PART 8: Monitoring, evaluation and learning	20
APPENDIX I:	22
APPENDIX II:	

ABBREVIATIONS AND ACRONYMS

CBRM	Community-based Resource Management
DDA	Deputy Director Aquaculture
EU	European Union
FW	Freshwater
GIFT	Genetically Improved Farmed Tilapia
GIS	Geographic Information System
GPS	Global Positioning System
НАССР	Hazard Analysis and Critical Control Points
ICLARM	International Center for Living Aquatic Resources Management
ICT	Information and Communication Technology
IRA	Import Risk Assessment
MAL	Ministry of Agriculture and Livestock
MCILI	Ministry of Commerce, Industry, Labour and Immigration
MECDM	Ministry of Environment, Climate Change, Disaster Management and Meteorology
MEL	Monitoring, Evaluation and Learning
MFMR	Ministry of Fisheries and Marine Resources
MLHS	Ministry of Lands, Housing and Survey
MoFT	Ministry of Finance and Treasury
MPS	Ministry of Public Service
MSSIF	Mekem Strong Solomon Islands Fisheries
NDF	Non-detrimental Finding
NGOs	Non-government organisations
NZAP	New Zealand Government Aid Programme
OFCF	Overseas Fishery Cooperation Foundation of Japan
OIE	World Organization for Animal Health
PICTs	Pacific Island countries and territories
PL	Post-larvae
PS	Permanent Secretary
SBD	Solomon Islands Dollars
SIDCC	Solomon Islands Democratic Coalition for Change
SIG	Solomon Islands Government
SINAMD	Solomon Island National Aquaculture Management and Development Plan
SINU	Solomon Islands National University
SPC	Pacific Community
WF	WorldFish

FOREWORD

It gives me great pleasure as the Minister for Fisheries and Marine Resources (MFMR) to present to you the *Solomon Islands National Aquaculture Management and Development (SINAMD) Plan 2018–2023* (the Plan).

The Plan is a roadmap and sets out clear and comprehensive objectives that are supported by strategies for guiding MFMR, as well as its partners and stakeholders, towards sustainable management and development of the aquaculture sector in Solomon Islands.

Aquaculture can play an important role in social and economic development, as well as food security and the livelihood of the people. In light of the many challenges faced in the wild capture fisheries that could potentially limit its contributions, especially in relation to food security and livelihood, aquaculture is seen as an alternative option. Solomon Islands' pristine environment offers a real opportunity for a prosperous and secure aquaculture sector.

The Plan is a result of reviewing the last plan (2009–2014) through a concerted effort led by MFMR in collaboration and consultation with line government agencies, communities, farmers, non-government organisations (NGOs) and regional partners. As such, it is not only a roadmap, but a statement of commitment to aquaculture sector development and an acknowledgement of its potential to contribute to the wellbeing of the communities of Solomon Islands.

I wish to acknowledge and convey my sincere words of appreciation and thank the New Zealand Aid Project (NZAP) for rendering financial support through the Mekem Strong Solomon Islands Fisheries (MSSIF) programme and technical support from MSSIF staff in the development of this plan. In addition, I wish to thank the Japanese government, through the Overseas Fishery Cooperation Foundation (OFCF) of Japan, for their ongoing support to aquaculture development in Solomon Islands. I also want to thank the Pacific Community (SPC) for their financial and technical inputs and guidance in drafting of the plan. Finally, I would like to give a big thank you to my hard working staff at the Ministry, stakeholders, development partners, NGOs, communities, private sector and aquaculturists for their commitment and desire to further heighten the development of aquaculture in Solomon Islands.

I am confident that this Plan will show a way forward and help drive the sustainable development of the sector in the next five years, and will continue to contribute to the shaping of the sector beyond this time period. I invite all with an interest in securing a prosperous aquaculture sector for Solomon Islands and its people to join MFMR and commit to this Plan.

Tagio tumas

Honourable John Maneniaru (MP) ¹ Minister of Fisheries and Marine Resources



APPROVAL

I, Honourable John Maneniaru, Minister for Fisheries and Marine Resources, by virtue of the powers conferred on me by Section 6(1)(a) and Section 17(2)(a) of the Fisheries Management Act 2015, and all other enabling powers vested in me, do hereby, officially approve the Solomon Islands National Aquaculture Management and Development Plan 2018-2023 on this 24th Day of August 2018.

Commencement date

The plan is effective from the date of publication in the Gazette.

.m nen

John MANENIARU (MP) Minister for Fisheries and Marine Resources

EXECUTIVE SUMMARY

The Fisheries Management Act 2015 (No. 2 of 2015) (the Act) requires that the Director may cause to prepare Fisheries Management Plans for any fisheries or aquaculture operations. This National Aquaculture Management and Development Plan 2018–2023 (the Plan), is the vision for the aquaculture sector, which sets out in a clear and comprehensive manner, the management and development objectives and strategy for aquaculture development and management in Solomon Islands, for the next five years. This plan is aligned and draws from the Ministry of Fisheries and Marine Resources Corporate Plan: 2015–18 and the Solomon Islands Democratic Coalition for Change (SIDCC) government policy 2018.

The Aquaculture Division of MFMR comprises three units; namely the Inland section, the Coastal section, and the Onshore Development, Investment and Marketing section. The Inland and Coastal sections mainly focus on livelihood needs. Commodities that are captured under these sections are tilapia, sea cucumber, corals and seaweed. The Onshore Development, Investment and Marketing section targets the commercial species that are prioritised within the development plan.

The Plan comprises eight Parts. Part 1 is the Preliminary Information section and contains the context and purpose, scope, vision and the background information on the institutional, legislative and policy framework. Part 2 is the key part and sets out the management and development objectives, strategies and actions to be implemented under the Plan. Part 3 outlines the management measures. Part 4 sets out the selection criteria that are used to select and prioritise the aquaculture commodities. Part 5 provides an overview of aquaculture development in Solomon Islands. Part 6 is the amendment and review, and Part 7 and Part 8 are on the implementation of the Plan and the monitoring, evaluation and learning of the Plan, respectively.

The Plan aims to develop and manage a sustainable aquaculture industry with robust legislative and policy framework, networking and collaboration, capacity building, innovative research, livelihood activities and empowerment of the private sector for the commercialisation and marketing of commercial aquaculture commodities. These goals are linked to the five objectives in Part 2 of the Plan that form the pillars for aquaculture development.

The development process of this Plan includes a review of the previous plan (2009–2014) in order to identify gaps and important lessons learnt, along with the undertaking of consultations with stakeholders. The above objectives are designed to address challenges and constraints, and respond to opportunities that exist within the sector that were identified during the review and the consultations.



RART I: Preliminary information

I.I Context and purpose

Aquaculture was introduced to Solomon Islands in the late 1950s. It has since proved to be a viable option with the potential to support and contribute to food security and livelihood opportunities for the people of Solomon Islands.

Coastal fisheries has been a cornerstone source of food security and livelihoods opportunities for many Solomon Islands coastal communities. However, in light of the continuous pressure due to population growth and other natural and man-made impacts on coastal fisheries, the government has identified and prioritised aquaculture development to bridge future gaps to fish protein and economic returns at the national and community levels. Thus, the Solomon Islands Democratic Coalition for Change (SIDCC) government recognised aquaculture for its potential and the government intends to build and develop this sector by taking advantage of the country's natural clean environment.

This Plan is therefore developed as a roadmap to assist the government and its stakeholders to ensure a sustainable, vibrant, viable, responsible and secure aquaculture sector in Solomon Islands. The plan draws and builds on the *Solomon Islands Aquaculture development plan 2009–2014* and the *Solomon Islands Tilapia Aquaculture Action Plan 2010–2015* that has guided the development of aquaculture in the country in the past years. In addition, it requires that aquaculture development is guided by robust legislative and regulatory measures to ensure investment and environmental compliance. In so doing, the Plan sets out five Objectives supported by 18 strategies and activities.

I.2 Scope

The scope of this Plan covers 'aquaculture' as defined under Part 1 of the *Fisheries Management Act 2015* including 'artisanal aquaculture' and 'commercial aquaculture', and related activities.

I.3 Vision

'Establishing a sustainable and well-managed aquaculture sector and securing food security, livelihood and social and economic needs of the people, communities and provinces of Solomon Islands.'

1.4 Institutional, legislative and policy framework

MFMR is the mandated government agency responsible for the management and development of fisheries and aquaculture in Solomon Islands, in collaboration with its stakeholders.

The MFMR legal mandate is provided for under the *Fisheries Management Act 2015* (No. 2 of 2015). This Act is the primary legal instrument for facilitating, guiding and promoting management and development of aquaculture in Solomon Islands.

More specifically, section 17 of the Act provides for the preparation of a fishery management plan that covers aquaculture, hence this Plan. In addition, the Act allows for commercial aquaculture to be carried out only with a valid licence as stipulated under section 43. Furthermore, section 129 provides for the minister's power to make regulation pertaining to aquaculture management and development.

Other relevant legal instruments related to aquaculture management and development include the *Environmental Act* and the *Biosecurity Act*. The *Environment Act No.8 of 1998* provides for environmental considerations for granting approval of an existing or proposed development, and the *Biosecurity Act No. 3 of 2013* provides a biosecurity framework that is limited to terrestrial animals and plants, which leaves a gap in aquatic biosecurity. The entry of aquatic pathogens, diseases and invasive species into Solomon Islands can be minimised by MFMR through biosecurity surveillance measures at pre-border, border and post-border points, and is currently captured under its National Strategy on Aquatic Biosecurity.

The Plan is developed to align with higher government overarching policies. These include the *Solomon Islands Government National Development Strategy 2016–2035*, the Solomon Islands Democratic Coalition for Change (SIDCC) government policy 2018 and other MFMR policies and strategies such as the *MFMR Strategy 2017–2019*, the *MFMR Corporate Plan 2015–2018* and the *National Strategy on Aquatic Biosecurity for the Solomon Islands 2018–2023*. As such, the Plan will form the basis of operationalising aquaculture related objectives under those policies and strategies.

PART 2: Management and development objectives and strategies

This Plan contains five management and development objectives supported by 18 strategies that are listed in Table 1. These are derived from the needs, challenges and cross-cutting issues, which have collectively contributed to hindering development of aquaculture in Solomon Islands.

Table 1: Management and development objectives, strategies and activities

Objective 1: To build and strengthen capacity for sustainable aquaculture development and management in Solomon Islands Institutional, human resource and infrastructure capacity is critical for any developmental progress. As an emerging sector, aquaculture needs appropriate and necessary capacity building for government, communities, farmers, institutions and private sector enterprises for sustainable development. To ensure that MFMR institutional capacity remains relevant to deliver necessary and appropriate services, institutional consideration should also be regularly conducted.

Strategy	Activities	
1.1. Ensure appropriate training modules for government,	 Identify and provide appropriate training programmes 	
farmers, institutions, communities and private sector enterprises are identified and provided	• Develop training plans for institutions, communities, farmers and private sector	
1.2. Ensure sustainability of the training programmes	 Develop guideline on training and technology transfer 	
1.3. Strengthen MFMR institutional capacity for aquaculture	• Carryout institutional strengthening review on MFMR with the aim to strengthen the Aquaculture Division	
	 Implement Training programmes under Solomon Island National University (SINU) and vocational training Institutions and national school curriculum 	

Objective 2: To promote good governance and best practice in sustainable aquaculture management and development The plan promotes a holistic approach to sustainable aquaculture management and development for all facets from imports and export of live aquatic organisms to hatchery and farming, processing and marketing. To realise this, it is critical to have robust and updated aquaculture legislative and policy frameworks

Strategy	Activities
2.1. Ensure robust and updated aquaculture legislation,	Review and update aquaculture legislation and regulation
regulations, policies, plans, guidelines or quality control	Review and update aquaculture policies and plans
2.2. Ensure effective biosecurity	Develop specific aquaculture commodity action plans for priority
2.3. Ensure appropriate and necessary licensing and	commodities
permitting systems are developed	Develop and implement aquaculture code of conduct or
	guidelines for best management practices
	 Develop and implement aquaculture licensing and permitting systems
	 Implement the National Strategy on Aquatic Biosecurity for the Solomon Islands 2018–2023 across all provinces

Objective 3: To establish a conducive environment for aquaculture sector development and growth as an option for economic, livelihood and food security opportunities

Aquaculture is a new and emerging sector with the potential to attract interests from subsistence and commercial operations. To ensure facilitation of this growth, the government – through MFMR and its partners – shall facilitate key activities to promote the sector with domestic and foreign investors. These include zoning, infrastructure and awareness programmes.

Strategy	Activities
3.1. Ensure potential and existing aquaculture areas and farms are identified and mapped	 In consultation with landowners, secure land for construction of demonstration farms
3.2. Ensure appropriate infrastructure for aquaculture	Map out potential and existing aquaculture sites including farms
development 3.3. Promote and encourage foreign investment for	 Include aquaculture infrastructure development priorities under the national investment strategies
aquaculture	 Develop a national aquaculture centre and specific species hatcheries
	Identify key aquaculture priorities by provinces
Objective 4: To promote and improve aquaculture collaboration	oration, partnerships and networking
	ements that could contribute to fostering effective and coordinated or in Solomon Islands, it is important that this is embraced in order to
Strategy	Activities
4.1. Strengthen and improve collaboration, partnerships and networking4.2. Promote research into aquaculture technology and	• Develop and implement collaborative working arrangements such as Memorandum of Understanding (MOU) or Memorandum of Agreement (MOA) between stakeholders that could cover broad
innovations	areas like information sharing, research and financing
4.3. Integrate national aquaculture database systems into existing fisheries database (FIMS) held at MFMR	 Establish joint committees to discuss matters critical to aquaculture management and development
4.4. Promote or strengthen awareness programme on	Conduct 'look and learn' initiatives
aquaculture as an option for livelihood and food security	Develop national aquaculture database system
	 Develop and implement awareness programme for priority commodities
Objective 5: To identify and establish sustainable financing	ng and markets for aquaculture commodities
	the aquaculture development chain. Establishing sustainable financing is markets is a key priority to ensure farmers have access to stable and
Strategy	Activities
5.1. Ensure adequate budget allocation to support aquaculture sector growth	 Develop and submit budget paper to Solomon Islands Government (SIG) and donor partners
5.2. Ensure potentials markets are identified locally and overseas	 Identify local and overseas markets and facilitate linking farmers to these markets
5.3. Understand the market requirements (demand and	Carryout market analysis survey
supply needs and standards)	Develop and implement aquaculture marketing strategy
5.4. Promote value-adding for aquaculture commodities	Implement value-adding training sessions
5.5. Promote microfinancing for aquaculture farmers	 Conduct Hazard Analysis and Critical Control Point (HACCP) training sessions

• Review and assist farmers to access microfinancing including training on microfinance

PART 3: Management measures

3.1 Authorisation

3.1.1 Licensing

Section 43(1) (h) requires that all commercial aquaculture activities must be carried out with a valid applicable licence or authorisation. MFMR will apply an appropriate licence to applicants in accordance with the Act for commercial aquaculture.

3.1.2 Fees

MFMR will apply appropriate licence fees to those wishing to carryout commercial aquaculture operations.

3.2 Reporting

As a condition of a licence, MFMR will require all commercial aquaculture licence holders to submit data on production including hatchery production that covers survival and mortality rates.

The Director may also require Licencee to submit information on any aquatic biosecurity requirement including disease outbreaks or reporting requirements for the World Organization for Animal Health (OIE).

3.3 Environmental management

Proposed aquaculture operation must comply with existing national environmental legislations or policies in order to ensure that impacts on the environment are kept to a minimum. For instance, Part III of the Environment Act outlines the requirements for development control, environmental impact assessment, review and monitoring of any existing or proposed development impacts on the environment. As such, any proposed aquaculture development must comply with the relevant provisions of the Environment Act.



Sea cucumber hatchery technician, Catherine Tsatsia, feeding sea cucumber larvae - Photo: James Ngwaerobo



ypical tilapia backyard pond in Mbaelelea, Malaita Province - Photo: Billy Meu

RART 4: Criteria for selection of aquaculture commodities

Stakeholders drew up a list of aquaculture commodities that they viewed as having the most potential for development in Solomon Islands. The marine, freshwater and brackish aquaculture commodities were then assessed in terms of their technical feasibility and potential benefits for aquaculture development within Solomon Islands. Several general questions were used to guide the selection and prioritisation process for the commodities:

- Are the technical components of farming viable for development?
- Is there a domestic or international market available?
- Is the species present and in good number locally?
- What is the potential for interest in culturing the commodity in the private sector or rural communities?
- What capital costs are required?
- Is the introduction of exotic species feasible and within acceptable limits?

Marine species	Freshwater and brackish-water species
Seaweed (Kappaphycus)	Mozambique tilapia (Oreochromis mossambicus)
Pearl oyster (<i>Pinctada</i> spp.)	Nile tilapia (Oreochromis niloticus)
Marine ornamentals (corals plusgiant clam)	Freshwater prawn Macrobrachium rosenbergii
Marine shrimp (monodon, vannamei)	Freshwater prawn (<i>Macrobrachium lar</i> – ura)
Sponge (Coscinoderma mathewsii)	Freshwater eel (Anguilla spp.)
Marine ornamental fish	Milkfish (Chanos chanos)
Trochus	Mountain mullet (<i>Cestraeus</i> spp.)
Sea cucumber (Stichopus horrens, Holothuria scabra)	Crocodile

FEASIBILITY – What is the feasibility of successfully developing the commodity?

- How easily can the technology to farm the commodity be accessed?
- How appropriate is the technology for Solomon Islands?
- How well can the commodity be grown or marketed?

POTENTIAL BENEFITS – What is the potential of the commodity to make a positive impact?

- How widespread would the benefits be?
- How will the commodity affect local culture, society, or the environment?

The priority rankings that emerged for Solomon Islands aquaculture commodities, expressed in terms of their feasibility and potential benefits, are shown in Figure 1. Because of differences in perspectives between artisanal-level aquaculture and commercial-level aquaculture for the same commodities, the priority rankings are shown in two separate tables.

ARTISANAL COMMODITIES		COMMERCIAL COMMODITIES							
	HDIH			 Seaweed Nile tilapia Mozambique tilapia Mud crab 		HIGH			 Seaweed Nile tilapia
FEASABILITY	MEDIUM	• Sponge	 Trochus Pearl oyster 	 Sea cucumber M. rosenbergii M. lar Marine ornamental commodities (Corals plus giant clams) 	FEASABILITY	MEDIUM	 Sponge Marine ornamen- tal com- modities (Corals plus giant clams) 	 Pearl oyster Marine shrimp 	 Sea cucumber <i>M. rosenbergii</i> <i>M. lar</i> Mozambique tilapia Mud crab
	ПОМ	 Rabbit fish Mountain mullet 		 FW Eels Milkfish Crocodile 		LOW	• FW Eels • Milkfish		
		LOW	MEDIUM	HIGH			LOW	MEDIUM	HIGH
POTENTIAL BENEFITS					POTENTIAL E	BENEFITS			

Figure 1: Artisanal and commercial commodity feasibility / benefits prioritisation

Four commodities are given the highest ranking for artisanal-level aquaculture (seaweed, Nile tilapia, Mozambique tilapia, mud crab) while two are given the highest ranking for commercial-level aquaculture in Solomon Islands (seaweed, Nile tilapia).

Another six commodities are given a mid-range ranking for artisanal-level aquaculture (sea cucumber, introduced freshwater prawn *Macrobrachium rosenbergii*, indigenous freshwater prawn *Macrobrachium lar*, marine ornamental corals plus giant clam, trochus, and pearl oyster). Either knowledge or experience with these species in Solomon Islands is still limited, or they are species with a biology and life cycle that render them more technically difficult for aquaculture and thereby requires higher levels of skill and investment.

For similar reasons, seven commodities are in the mid-range of priority for commercial-level aquaculture (sea cucumber, Mozambique tilapia, introduced freshwater prawn *Macrobrachium rosenbergii*, indigenous freshwater prawn *Macrobrachium lar*, mud crab, pearl oyster, and marine shrimp).



Hatchery technician, James Ngwaerobo, preparing settlement plates for sea cucumbers - Photo: Catherine Tsatsia

Young seaweed farmer from North Malaita showing newly planted seaweed plants - Photo: Sylvester Diake (Jr) (MFMR)

RART 5: Overview of aquaculture development in Solomon Islands

5.1 Brief history of aquaculture in Solomon Islands

Aquaculture in Solomon Islands is still in its infancy despite a long history since inception in the late 1950s. Since then, aquaculture activities have included tilapia (*Oreochromis mossambicus*) farming, pearl oyster farming, farming of *Macrobrachium rosenbergii*, clam farming and seaweed *Kappaphycus alvarezii* farming. These activities have been the result of government and private sector initiatives. The history of aquaculture development in Solomon Islands is represented in Figure 2 below.

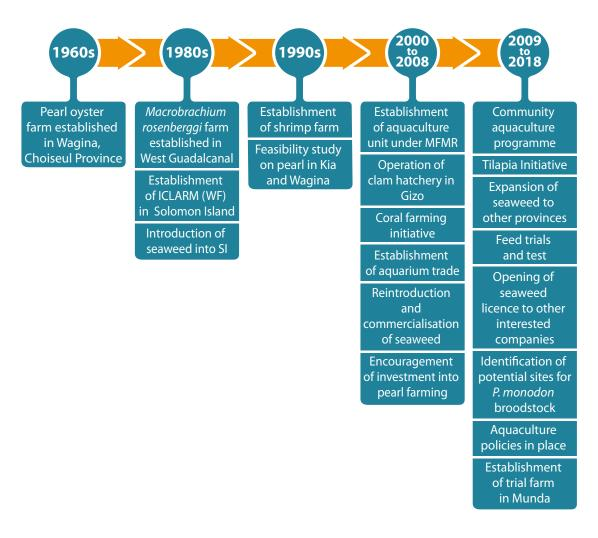


Figure 2: History of aquaculture development in Solomon Islands

5.2 Opportunities and constraints of aquaculture development in Solomon Islands

The following are the opportunities in Solomon Islands that could support aquaculture development.

Table 2: Opportunities and constraints

Opportunities	Constraints
Environment suitability	
 Large areas of pristine marine water, coastline and freshwater bodies with diverse environmental opportunities Good quality water Availability of land 	 Remote locations Land and sea tenure systems not conducive for aquaculture investments
Access to seed, feed, equipment, skills, technology and credit	
 Accessibility to brood-stock of indigenous species Availability of raw materials for local feed ingredients Low labour costs compared with other Pacific Island countries and territories (PICTs) 	 No hatcheries to support commercial production and supply of seed Limited number of skilled technical staff members Limited aquaculture technical, business and management skills Low government incentives to encourage private sector to invest High credit risks for support offered by financial institutions
Market access	
• Existing market (local and overseas)	Infrequent shipping servicesHigh domestic and international freight costs
Governance	
 Strong political will (SIDCC Government policy include aquaculture development) Strong and appropriate legislative, regulatory and policy framework Relevant institutions in place 	 Low private sector confidence due to unstable political climate

5.3 Sector review: High priority commodities

5.3.1 Key prioritised development commodities

5.3.1.1 Nile (GIFT) tilapia (Oreochromis niloticus)

Nile tilapia (*Oreochromis mossambicus*) has been selected as one of the key freshwater commodities with the potential for aquaculture development in Solomon Islands. Experience has demonstrated a significant role of this commodity in food security and livelihoods. Currently there is no *O. niloticus* tilapia (GIFT tilapia) in Solomon Islands and MFMR is planning to import and introduce the species, and promote it for aquaculture development. A risk assessment study was conducted in 2011 on the risks associated with importation of tilapia for aquaculture in Solomon Islands¹. The prioritisation process identified tilapia as a commercial commodity and ranked its FEASIBILTY as MEDIUM with HIGH POTENTIAL BENEFITS both for artisanal and commercial levels.

Table 3: Advantages and disadvantages of tilapia aquaculture

FEASIBILITY= HIGH / POTENTIAL BENEFIT= HIGH		
Advantages	Disadvantages	
 Globally, third most important fish for aquaculture 	 Need training and awareness of farmers 	
Relatively easy to farm	• Need to put in place biosecurity guidelines for importation	
Disease resistant	• Need of a quarantine / hatchery for mass production	
Reproduce easily and fast	• Feed costs	
Eats a wide variety of food	• Poor growth due to poor management	
• Can tolerate poor water quality with low dissolved oxygen		

1 Risk Assessment for the importation of Genetically Improved Farm Tilapia (GIFT), Oreochromis niloticus, to the Solomon Islands for aquaculture by Lance Lloyd, 2011.

Table 4: Immediate, medium and long-term activities for tilapia

Priority target Provinces: Suitable nationwide with initial priority focus on Guadalcanal and Malaita.				
ntermediate (1 year)	Medium Term (2–3 years)	Long Term (4–5 years)		
 Review the Solomon Islands National Tilapia Action Plan 2010–2015 	• Establishment of an MFMR hatchery / quarantine facility for tilapia	Development of appropriate hatchery systems and training to most requirements of coord		
• Feasibility study on propose hatchery / quarantine site for tilapia		to meet requirements of seed production and distribution if required to be driven by private sector		
 Assess viability of inland aquaculture for tilapia among provinces 	 Importation and quarantine of Nile tilapia 	 Training programmes and skills transfer for hatchery production and brood-stock management, hatchery is required 		
 Investigate, study, analyse and provide recommendations for the socio- economic benefits of the introduction of GIFT tilapia 	• Establish grow-out at MFMR	 Increase skills transfer and traini on production, marketing and management to farmers 		
 Introduction of protocols for species establishment including issues with importation of non-endemic species 	 Technical skills training for farmers on Nile tilapia culture methods suitable for this species 	• Increase number of farmers in suitable areas by 50%		
• Complete next steps of Import Risk Analysis to finalise guidelines and policies for the importation of this species for culture	• Assist farmers to setup individual tilapia farms	• Research into the market chain to encourage private sector participation in tilapia farming		
 Assessment of farming sites and culture methods in selected provinces 	Assessment of local feed opportunities	 Increase tilapia culture and productivity by 50% 		
		• Increase farming population by 50%		
		• Increase household production by 50%		
Preliminary preparation and land acquisition for a quarantine and holding facility area	• Work in collaboration with rural communities and institutions with aquaculture interest to stimulate and increase number of small-scale tilapia	 Development of mass hatchery seed production and distribution system Establishment of a mini- 		
	farmers	laboratory for disease screening		
 Prepare legal framework, policies, regulations, plans, protocols and guidelines for Nile tilapia 	 Identify potential roles where partner agencies can support the development of tilapia aquaculture 	 Training of trainers and technology transfer for Farmers and Investors 		
Promote and strengthen communication links with line ministries, stakeholders, private sectors, provincial governments, NGOs and communities		 Research into post-harvest processing and value-adding 		

5.3.1.2 Sea cucumber

The sea cucumber fishery is an important and one of the most valuable fisheries resources and trade commodities. In Solomon Islands, it has been a major contributor to the livelihoods of rural coastal communities. Figure 3 below shows the production over the last 16 years.

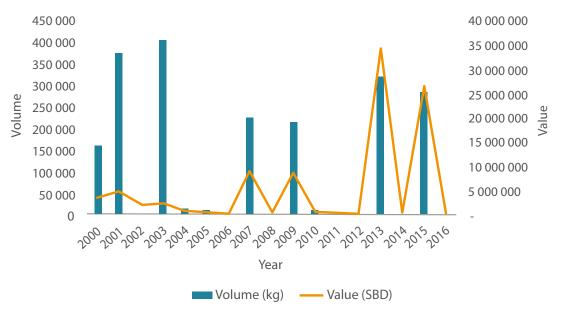


Figure 3: Solomon Island sea cucumber production from 2000 to 2016

Hatchery technology for sea cucumbers, particularly *Holothuria scabra*, is well established. Recently, MFMR through the Overseas Fishery Cooperation Foundation (OFCF) of Japan project established a marine hatchery to research the biology of sea cucumber species *Stichopus horrens*, commonly known as the peanut fish. Through this research, the life cycle has been successfully closed and juveniles are produced and used for restocking. The prioritisation process identified the sea cucumber as a commercial commodity and ranked its FEASIBILTY as MEDIUM with HIGH POTENTIAL BENEFITS. Figure 4 below demonstrates the production of the peanut fish.

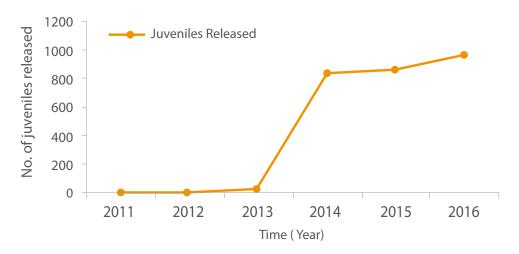


Figure 4: Hatchery raised Stichopus horrens juvenile released from 2011 to 2016

Table 5: Advantages and disadvantages of sea cucumber aquaculture

FEASIBILITY= MEDIUM / POTENTIAL BENEFIT= HIGH			
Advantages	Disadvantages		
• Two species, <i>Holothuria scabra</i> and <i>Stichopus horrens</i> can be farmed	 Limited awareness and training for release hatchery produced juveniles 		
Availability of brood-stock and suitable environment	 Uncertainty of survival / mortality of juveniles in hatchery and restocked reefs 		
 Existing knowledge and technology for collection, processing and marketing 	High capital cost to maintain hatchery		
High value product	Challenge to attract private sector to farming		
Legislation and policy in place	High freight cost from remote areas to capital, Honiara		
Longer lifespan for dried products			

Table 6: Intermediate, medium and long-term activities for sea cucumber aquaculture

Priority target area: Nationwide with suitable geographical locations for farming sites. Priority Provinces: Guadalcanal and Central.				
Intermediate (1 year)	Medium Term (2–3 years)	Long Term (4–5 years)		
Refine post-larvae management technique to increase the settlement rate of post-larvae	 Expansion of the hatchery and necessary facilities to increase juvenile production 	 Review management regulations that govern harvest and restocking activities for culture product 		
• Continue with the peanut fish research for hatchery production and trial release (grow-out) in the natural	 MFMR hatchery staff upgrade programme on expertise, knowledge and technical skills 	Expand restocking programme to include other provinces		
environment for restocking purposes	 Instigate hatchery, restocking and farming options for white teat and sand fish 			
Proper collection and storage of all research data	Brood-stock management and growth skills training for MFMR PFOs and extension officers	 Investigate market opportunities and value chains to increase export potential by working with private sector 		
Secure alternative project location in close proximity to Honiara	 Research into market opportunities and value chains to increase export potential 	 Collaborate with regional and technical institutions such the SPC, WF and other relevant NGOs to provide support to improve technical skills in restocking and ranching 		
 Quantitative assessment of site and produce site suitability location maps, including GIS 	Increase juvenile production and distribution to communitiesIdentify grow-out sites	• Encourage private sector investment for commercial-level production of sea cucumber seed and farming of sea cucumber		
Community awareness consultation	 Up-skill MFMR staff to manage brood- stock and strengthen extension services to develop grow-out industry 	 Investigate the viability of sea cucumber ranching as a management measure 		
Improve community participation and involvement in restocking efforts	 GPS mapping with integrated GIS component (inclusive of different layers with information) 	Expand restocking programmes to include other provinces		

5.3.1.3 Seaweed (Kappaphycus alvarezii)

Seaweed (Cottoni) was ranked as one of the top three aquaculture commodities that are prioritised for Solomon

Islands. In 2005, there were about 430 seaweed farmers in the country, and in 2015 seven seaweed export licences were issued for the export of the dried seaweed product. In 2014, seaweed production peaks at 1.5 tonnes with an export value of SBD5.6 million. Figure 5 below shows the export production of seaweed from 2004–2016. Seaweed has HIGH FEASIBILITY and POTENTIAL BENEFITS for both artisanal and commercial levels.

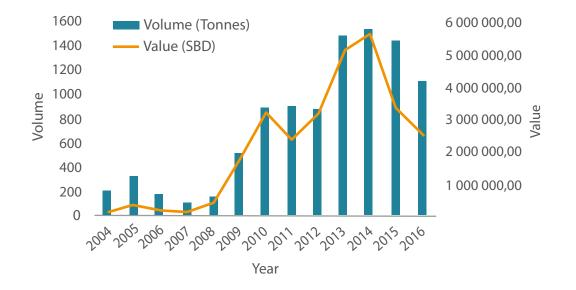


Figure 5: Solomon Island seaweed production from 2004 to 2016

Table 7: Advantages and disadvantages of seaweed aquaculture

FEASIBILITY= HIGH / POTENTIAL BENEFIT= HIGH		
Advantages	Disadvantages	
Existing knowledge and experience	Need appropriate warehouse	
Existence of market and good communication network	Need drying equipment and storage facility	
Low operating cost	High cost of transportation	
 Planting materials including farming materials that are available locally 	Need financial assistance for farmers	
Suitable farming sites		



Drying seaweed on the ground in Wagina, Choiseul Province Photo: Sylvester Diake (Jr) (MFMR)



Seaweed farmer, David Molia, with his seaweed harvest at Manaoba, Malaita province - Photo: Sylvester Diake (Jr) (MFMR)

Table 8: Intermediate, medium and long-term activities for seaweed aquaculture

Priority target area: Nationwide with suitable geographical locations for farming sites. Priority Provinces: Choiseul, Temotu, Western, Malaita, Isabel and Central.

Priority Provinces: Choiseul, Temotu, Western, Malaita, Isabel and Central.		
Intermediate (1 year)	Medium Term (2–3 years)	Long Term (4–5 years)
Maintain current production level of 1500 tonnes	 Increase production by 50% (2500 tonnes) 	Increase production to 5000 tonnes
• Continue MFMR seaweed extension work to increase number of farms in the country to increase production tonnages by 50%	 Qualitative assessment of sites to increase number of farmers in existing areas and new farming areas 	 Facilitate training on downstream processing to private sector and farmers
Provide training on of trainers and technology transfer	Increase number of farmers with access to seaweed	Increase production by 50% and access to all provinces
Build and maintain seaweed databaseContinue support farmers with planting materials and equipment.	 Develop seaweed action plan or policy, regulations, licensing protocols, and terms and conditions 	Introduce an improved strand
Assess and expand to potential sites in other provinces	 Global Positioning System (GPS) mapping and Geographic Information System (GIS) of seaweed farming and potential farming sites 	 Facilitate and encourage private producers and private sector into value-adding
Conduct market analysis, marketing and investment promotion	Research the viability and visibility of downstream processing	 Investigate and encourage private sector participation for downstream processing of the product and create new market opportunities
 Facilitate farmers training on best farm management practices, quality assurance protocols and basic book-keeping skills 	 Improve and maintain data collection and documentation of whole seaweed industry 	 Strengthen skills for farm management and production, basic business and marketing
 Develop and expand new farms, and ensure an increase in business training, skills and technology transfer is effective at all levels of farming to maintain sustainability of the industry 	 Build a seaweed farming database to understand the dynamics of the commodity development and product export volume, and market chain and values 	
Station extension officers at all economical production locations	 Commercialised sites to be supported by commercial entity 	

5.3.1.4 Freshwater prawn (Macrobrachium rosenbergii) and Shrimp (Penaeus monodon)

The giant freshwater prawn, Macrobrachium rosenbergii, and the shrimp, Penaeus monodon, are popular commodities in Solomon Islands. Freshwater prawn is considered as a potential aquacultural commodity for both artisanal and commercial operations. It is ranked with MEDIUM FEASIBILITY and HIGH POTENTIAL BENEFITS. Shrimp is considered as a potential commercial commodity and ranked with HIGH POTENTIAL BENEFITS but with LOW FEASIBILITY.

Table 9: Advantages and disadvantages of prawn farming

FEASIBILITY= MEDIUM / BENEFIT= HIGH		
Advantages	Disadvantages	
High value species with potential to attract investors	Limited knowledge on abundance and breeding season	
Existence of local and international markets	Species not locally available	
Commercial level of farming was once conducted and still has potential for re-establishment	Need technical skills and specialised hatchery for breeding	
Knowledge and experience in wild post-larvae collection and small pond farming	High cost of feed	
Interest in improving farming techniques	Need biosecurity measures to guide importation of post- larvae	
Existence of small-scale farming in regional countries	Weak network links and collaboration	

Table 10: Intermediate, medium and long-term activities for prawn farming

Priority target area: Nationwide with suitable geographical locations for farming sites. Priority Province: Guadalcanal.		
Intermediate (1 year)	Medium Term (2–3 years)	Long Term (4–5 years)
 Conduct baseline study on land availability and acquisition for large commercial scale investment operations 	Conduct biosecurity and importation risk assessments of post-larvae	Privatise the prawn industry
Explore marketing and promote investment	Facilitate reputable foreign investment opportunities	 Invite private investors to explore opportunities to invest in the country
	Develop an action plan and regulation	Conduct market analysis, marketing and investment promotion

5.3.2 Potential development commodities

5.3.2.1 Mangrove or mud crab (Scylla serrata)

The mud crab (Alimango in Solomon Islands) is identified scientifically as *Scylla serrata*. This particular mud crab species has the potential to become an economically important commodity and is found in the estuaries, mangrove forests and sea grass flats in Solomon Islands. The prioritisation process identified the mud crab as a commercial commodity and ranked it FEASIBILTY as MEDIUM but with HIGH POTENTIAL BENEFITS

Table 11: Advantages and disadvantages of mangrove crab aquaculture

FEASIBILITY= MEDIUM / BENEFIT= HIGH		
Advantages	Disadvantages	
High local market demand	 Limited information on local population dynamics and seasonality 	
High value species in local market	Need hatchery	
Existence of low cost enclosed farms	Limited capacity on hatchery technical skills	
Availability of species and suitable environment to farm	Need high protein feed	
Potential of collecting juvenile crabs from the wild for farming	Requires low stocking density in ponds	
	Not sustainable in the long run	



Tilapia pond constructed by local farmers without technical assistance - Photo: Billy Meu



Hatchery technician sampling bacteria culture Photo: James Ngwaerobo

Table 12: Intermediate, medium and long-term activities for mangrove mud crab aquaculture

Priority target area: Nationwide with suitable geographical locations for farming sites. Priority Provinces: Malaita, Western, Choiseul, Isabel, Central and Makira-Ulawa.		
Intermediate (1 year)	Medium Term (2–3 years)	Long Term (4–5 years)
Improve and strengthen working relationship with farmers	 Integrate farming system with mangrove forest Community-Based Resource Management (CBRM) 	Evaluate potential for hatcheries development or import and export of crablets
Explore and analyse national supplies, market and market chain	 Investigate economic potential for growing of wild caught juveniles and fattening to market size animals 	Transfer simple pen culture techniques to all provinces
Establish local feed supply for pond culture system	 Importation and distribution of feed for trials 	Research into commercial production of feed locally
 Establish breeding seasonality, abundance, recruitment and standing population stocks 	Research into bio-economical aspects of artisanal and commercial operations	Facilitate establishment of semi- commercial and commercial farming
Conduct market analysis, marketing and investment promotion	 Research into wild seed abundance and sustainable quota supply 	 Dissemination of research, management and regulation of wild seed collection
Emphasise community awareness on protection of mangrove forest	 Assist setup of mini mangrove replanting trials in mangrove depleted areas 	Promote mangrove reforestation in communities
 Improve artisanal small-pen culture systems and technology for crablet collection 	Expand pen cultures to increase pond production	 Collaborate with CBRM to develop a community mud crab management plan

5.3.2.2 Milkfish

Milkfish (*Chanos chanos*) is native to Solomon Islands and is widely distributed. It is an important food source for coastal communities. The prioritisation process identified milkfish as a commercial commodity and ranked its FEASIBILTY as LOW but with HIGH POTENTIAL BENEFITS.

Table 13: Advantages and disadvantages of milkfish aquaculture

FEASIBILITY= LOW / BENEFIT= HIGH		
Advantages	Disadvantages	
Availability of species and suitable environment to farm	 Need investigation on seasonality, abundance, feed requirements and pond grow-out system 	
Potential for culture at different aquatic environments	 Population is determined by fluctuation of fry abundance between seasons 	
Successful culture in other countries in the region	High cost of transportation	
High interest to investigate potential	Need financial assistance for farmers	
Engagement with communities on fry identification and handling techniques	Culture is not viable due to high cost of transporting fries from collection sites	



Different colour appearance of the kappaphycus seaweed Photo: Sylvester Diake (Jr) (MFMR)



Boys from Manaoba showing seaweed plants from their farm before harvest - Photo: Sylvester Diake (Jr) (MFMR)

Table 14: Intermediate, medium and long-term activities for milkfish aquaculture

Priority Provinces: Malaita, Western and Gu Intermediate (1 year)	Medium Term (2–3 years)	Long Term (4–5 years)
Establish seasonality and abundance of fry at selected communities	Support farmers to upscale skills in farm management	 Explore opportunities to attract partnerships with commercial investors
 Investigate feed formulation using local materials and ingredients 	Increase production	 Undertake market surveys and market value chain assessments, marketing and investment promotion
Improve small pen culture techniques and construct pond for artisanal farmers	Explore and promote setup of semi-commercial farm trials	 Facilitate the establishment and operations of at least one semi- commercial farm
 MFMR to continue collaboration with other partners to support and develop aquaculture work with communities 	 Develop local market links within Honiara and provincial capitals 	 Investigate value-adding options to improve the value chain on small- scale level

5.3.2.3 Freshwater prawn (Macrobrachium lar)

Freshwater prawn, *Macrobrachium lar* (locally known as Ura) is a popular commodity in Solomon Islands. The species is considered as a potential artisanal and commercial aquaculture commodity. It has been assessed and ranked as having MEDIUM FEASIBILITY and HIGH POTENTIAL BENEFITS for artisanal and commercial levels.

Table 15: Advantages and disadvantages of freshwater prawn aquaculture

FEASIBILITY= MEDIUM / BENEFIT= HIGH		
Advantages	Disadvantages	
Availability of species	Limited knowledge on abundance and breeding season	
High value species with potential to attract investors	Limited government support	
Existence of local and international markets	Limited access and information	
High interest to investigate potential.	Limited support from government and politicians	
 Knowledge and experience in wild post-larvae collection and small pond farming 	 Inaccessible or limited access to information and sharing of successful and applicable technologies 	
Interest to improve farming techniques	Limited capacity to farming technologies	
• Existence of small-scale farming in regional countries	Information about success not shared or accessible	

Table 16: Intermediate, medium and long-term activities for freshwater prawn farming

Priority target area: Nationwide with suitable geographical locations for farming sites. Priority Province: Guadalcanal.		
Intermediate (1 year)	Medium Term (2–3 years)	Long Term (4–5 years)
 Conduct baseline study to gather information on land availability and acquisition for large commercial scale operations for investors 	Conduct biosecurity and importation risk assessments of post-larvaeResearch on local species	Explore opportunities to attract partnerships with commercial investors
Explore marketing and promote investment	Invite private investors to come to the country to explore opportunities to invest	 Conduct market analysis, marketing and investment promotion

5.3.2.4 Marine ornamental commodities: Hard and soft coral and sponge

Faced with limited livelihood options, the culturing of corals for the lucrative aquarium trade market provides another viable opportunity for coastal communities. The marine ornamental trade is considered as both an artisanal and commercial commodity. The harvesting of wild corals for the marine ornamental trade started in the 1980s. However, in 2005, cultured corals were introduced into the marine ornamental trade. Corals and other marine ornamental commodities have been ranked as having MEDIUM FEASIBILITY POTENTIAL BENEFITS for artisanal and commercial levels but LOW FEASIBILITY with LOW POTNETIAL BENEFITS for the commercial level. Figure 6 below shows the export production levels from 2000–2016.



Figure 6: Marine ornamental production from 2000 to 2016

Table 17: Advantages and disadvantages of marine ornamental aquaculture

FEASIBILITY= MEDIUM / BENEFIT= MEDIUM		
Advantages	Disadvantages	
Regulation in place to control wild harvest	Export of dead corals threatens wild brood-stock	
Brood-stock locally available	Need to improve culture techniques	
High survival rate for coral fragments	Lack of processing facilities	
Culture method economically viable	High cost for culture materials and equipment	
Existence of market	High domestic freight cost for shipment to Honiara	
Experience and knowledge in farming	Exporters' fluctuation between being active and inactive puts break in culture processes and exports	
Suitable farming sites and farming materials locally available	Lack of refresher training for experienced farmers	
	Land and reef tenure system	

Table 18: Intermediate, medium and long-term activities for marine ornamental aquaculture

Priority target area: Nationwide with suitable geographical locations for farming sites. Priority provinces: Guadalcanal, Central and Western.

Intermediate (1 year)	Medium Term (2–3 years)	Long Term (4–5 years)
Research into the market demand and value of coral aquaculture	Increase number of coral farms	 Increase number of farmers, production and diversify of species
Coral replanting and reef rehabilitation	 Improve quality and quantity of coral products 	 Develop land and sea policy regulation
 Consultation with stakeholders and farmers about the development issues and way forward 	 Produce coral farm management and best practice guidelines and information sheets 	 Strengthen, encourage and promote private sector involvement and investment in the ornamental trade
Independent Assessment report on the status of coral aquaculture	 Conduct market survey analysis, value chain investigations, and marketing and investment promotions 	Specialise in three of the most resilient and valuable corals
Identify new potential sites for farming	 Develop a coral aquaculture action plan 	 Focus development on viable and operational locations
Resurrect dormant farming sites	 Provide practical training and guidelines to improve farming 	Explore direct marketing options

5.4.1.5 Mozambique tilapia (Oreochromis mossambicus)

Mozambique tilapia (O. *mossambicus)* was introduced into the freshwater system in Solomon Islands in the 1950s. It is a popular freshwater fish with wide geographical distribution and high acceptance as food fish in Solomon Islands. Like Nile tilapia, it is easy to farm and is spreading rapidly in two provinces, Malaita and Guadalcanal, and plays an important role in food security and livelihoods. The prioritisation process identified the Mozambique tilapia as a potential commodity and ranked its FEASIBILTY as MEDIUM to with HIGH POTENTIAL BENEFITS for both artisanal and commercial levels.

Table 19: Advantages and disadvantages of Mozambique tilapia aquaculture

FEASIBILITY= HIG	GH / BENEFIT= HIGH
Advantages	Disadvantages
Available locally and existing farm technology and skills	Slow growth
Brood-stock locally available	Invasiveness character
Market already exists	Not economically viable
 Suitable farming sites and farming materials locally available 	 Local land tenure system issues and high cost of start-up materials and equipment
Eat wide variety of food	Threat to biodiversity, food security and nutrition



Newly established seaweed farm site at Kia, Isabel Province Photo: Sylvester Diake (Jr) (MFMR)



Sea cucumber hatchery technicians checking for post larvae on settlement plates - Photo: Sylvester Diake (Jr) (MFMR)

Table 20: Intermediate, medium and long-term activities for Mozambique tilapia aquaculture

Priority target area: Nation	nwide with suitable geographical location	ns for farming sites.
Priori	ity provinces: Guadalcanal and Malaita	
Intermediate (1 year)	Medium Term (2–3 years)	Long Term (4–5 years)
Continue extension services; improve pond construction, feeding regimes and farm management; and increase production	 Training of lead farmers in communities to become trainers to other farmers 	Establish farmer communication network
Farmer training on sex separation for mono sex culture	 Promotion of tilapia as food throughout the nation 	 Promote access to markets and investment
Increase farm production	 Increase number of farmers and household production by 50% 	 Utilise farmed fish as protein source for feed production

PART 6: Amendment and review

This Plan has a lifespan of five (5) years (2018–2023). Any amendments to or reviews of the Plan should be carried out after this period. However, should there be any major changes in the Ministry's policy direction or in the operating environment, parts or the whole document can be reviewed and amended.

PART 7: Implementation plan

An implementation plan is a roadmap that describes the details of how you are going to do what you set out to do. It entails answering the 'who, what, why, where and when' questions. It provides an effective means of implementing the Plan. The Implementation Plan is attached in Appendix I.

PART 8: Monitoring, evaluation and learning

Monitoring, Evaluation and Learning (MEL) is an important component in the development process of any plan but most importantly, it plays a significant role in the implementation stages. Monitoring is concerned with answering the question of 'are we doing things right?' and evaluation seeks to answer the question 'are we doing the right things?' From these questions, adjustments and allocations of resources can be made to ensure the Plan is achieving what it needs to achieve. This is the learning part.

The MEL plan is attached in Appendix II.



Sea cucmber lab technician observing sea cucumber post larvae under microscope - Photo: Sylvester Diake (Jr) (MFMR)



A semi commercial seaweed farm setup at Tan, Russell Islands, Central Islands Province - Photo: Sylvester Diake (Jr) (MFMR)

APPENDICES

APPENDIX I: Implementation Plan for the SI Aquaculture Management and Development Plan 2018–2023

Objectives/ strategy	Implementation steps	Responsibilities (Who will do it?)	Resources (How, cost / timing / people / material)	Timeframe (When will this be completed? Day / Month / Year)	Funding (Where is source of funding? Budget / other?	Risks
	Final copy of the Plan with minister's signature	PS and DDA		October 2018	Recurrent budget	
	Layout and printing	DDA		October 2018	SPC]
Administration	Upload to website	MFMR Communication Officer	Salary	November 2018	Recurrent budget	Draft Management and Development
	Make copy available to all staff members	Aquaculture team		January 2019	Recurrent budget	Plan is not approved
	Public announcement / launching / media release	DDA and MFMR Communication Officer	-	January 2019	Recurrent budget	-
Objective 1: To build and strengthen ca	pacity for sustainable aquaculture d	evelopment and managemer	it in Solomon Islands	;		
1.1. Ensure appropriate training modules for government, farmers, institutions, communities and private sector enterprises are identified and provided	 Identify and provide appropriate training 	 MFMR Provincial governments Communities Farmers Institutions 	 Salaries Training materials 	On-going	Recurrent budget Development bud- get Donor assistance	Budget constraints
1.2. Ensure sustainability of the training programmes	 Develop training plans for institutions, communities, farmers and private sector Develop guideline on training and technology transfer 	 NGOs Regional organisations 				
1.3. Strengthen MFMR institutional capacity for aquaculture	 Carryout institutional strengthening review on MFMR with the aim to strengthen the Aquaculture Division Implement training programmes under SINU and vocational training institutions and national school curriculum 	 MFMR Ministry of Education and Human Resources (MEHR) Institutions Donors NGOs Regional organisations 	 Salaries Training and educational materials 	On-going	Recurrent budget Development bud- get Donor assistance	

Objectives/ strategy	Implementation steps	Responsibilities (Who will do it?)	Resources (How, cost / timing / people / material)	Timeframe (When will this be completed? Day / Month / Year)	Funding (Where is source of funding? Budget / other?	Risks
Objective 2: To promote good governar	nce and best practice in sustainable a	quaculture management and	d development			
2.1. Ensure robust and updated aquaculture legislation, regulations, policies, plans, guidelines or quality control	 Review and update legislation and regulation Review and update aquaculture policies and plans Develop specific aquaculture commodity action plans for priority commodities 	 MFMR Attorney General's Chambers Provincial governments Communities Private sector NGOs Regional organisations 	Salaries	On-going	Recurrent budget	Legal framework not approved
2.2. Ensure effective aquatic biosecurity	 Implement the National Strategy on Aquatic Biosecurity for the Solomon Islands 2018–2023 across all provinces Develop and implement aquaculture code of conduct or guideline for best management practices 	 MFMR Ministry of Agriculture and Livestock (MAL) Regional organisations Provincial government MECDM NGOs Institutions 	Salaries	October 2018 January–March 2019	Recurrent budget Donor assistance	 No implementation of aquatic Biosecurity plan Tilapia action plan not approved
2.3. Ensure appropriate and necessary licensing and permitting systems are developed	 Develop and implement aquaculture licensing and permitting systems 	 MFMR Attorney General's Chambers Private sector 	Salaries	On-going	Recurrent budget	Aquaculture licensing and permitting sys- tems not developed

Objectives/ strategy	Implementation steps	Responsibilities (Who will do it?)	Resources (How, cost / timing / people / material)	Timeframe (When will this be completed? Day / Month / Year)	Funding (Where is source of funding? Budget / other?	Risks
Objective 3: To establish a conducive en	vironment for aquaculture sector de	velopment and growth as ar	option for economi	c, livelihood and foo	od security opportuni	ties
3.1. Ensure potential aquaculture areas and farms are identified and mapped	 Map out potential and existing aquaculture sites including farms 	 MFMR Ministry of Lands Housing and Survey (MLHS) Communities 	SalariesSurvey materials and equipment	On-going	Recurrent budgetDevelopment budget	
3.2. Ensure appropriate infrastructure for aquaculture development	 Develop a national aquaculture centre and specific species hatcheries In consultation with landowners, secure land for construction of demonstration farms 	 MFMR MLHS Provincial governments Resource owners Communities Private sector Regional organisations 	 Salaries Land acquisition Construction 	On-going	 Recurrent budget Development budget Donor assistance 	 Budget constraints Land disputes
3.3. Promote and encourage foreign investment for aquaculture	 Include aquaculture infrastructure development priorities under the national investment strategies Identify key aquaculture priorities by provinces 	 MFMR Ministry of Commerce, Industry, Labour and Immigration (MCILI) 	Salaries	On-going	Recurrent budget	Political instability
Objective 4: To promote and improve ac	quaculture collaboration, partnershi	os and networking				
4.1. Strengthen and improve collaboration, partnerships and networking	 Develop and implement collaborative working arrangements such as MOUs / MOAs between stakeholders that could cover broad areas like information sharing, research and financing Establish joint committees to discuss matters critical to aquaculture management and development 	 MFMR Provincial governments Private sector NGOs Regional organisations Institution (SINU) 	Salaries	On-going	Recurrent budget	 Lack of coordination and collaboration
4.2. Promote research into aquaculture technology and innovations	Conduct 'look and learn' initiatives					Budget constraintsPolitical instability
4.3. Integrate national aquaculture database systems into existing fisheries database (FIMS) held at MFMR	Develop national aquaculture database system	MFMRMoFTRegional Organisations	SalariesICT equipment	-	 Recurrent budget Development budget Donor assistance 	 Budget constraints Database not developed

Objectives/ strategy	Implementation steps	Responsibilities (Who will do it?)	Resources (How, cost / timing / people / material)	Timeframe (When will this be completed? Day / Month / Year)	Funding (Where is source of funding? Budget / other?	Risks
4.3. Promote or strengthen awareness programme on aquaculture as an option for livelihood and food security	Develop and implement awareness programme for priority commodities	 MFMR Provincial governments Communities NGOs Media Regional organisations 	 Awareness materials Media coverage 	On-going	 Recurrent budget Development budget Donor assistance 	Budget constraints
Objective 5: To identify and establish su	stainable financing and markets for	aquaculture commodities				
5.1. Ensure adequate budget allocation to support aquaculture sector growth	 Develop and submit budget paper to SIG and donor partners 	 MFMR Ministry of Finance and Treasury (MoFT) 	Salaries	On-going	Recurrent budgetDevelopment budget	Budget constraintsPolitical instability
5.2. Ensure potentials markets are identified locally and overseas	 Identify local and overseas market and facilitate linking farmers to these markets 	 MFMR Regional organisations MCILI 	Salaries	On-going	Recurrent budget	 Budget constraints Markets are not identified
5.3. Understand the market requirements (demand and supply needs and standards)	 Carryout market analysis survey Develop and implement aquaculture marketing strategy 	Private sector				
5.4. Promote value-adding for aquaculture commodities	Implement value-adding training	 MFMR Exporters Regional organisations Institutions 	 Salaries Training materials and equipment 	On-going	 Recurrent budget Development budget Donor Assistance 	Budget constraintsNo markets
5.5. Promote microfinancing for aquaculture farmers	 Review and assist farmers to access micro-financing including training on microfinance 	 MFMR Ministry of Finance and Treasury (MoFT) 	Salaries	On-going	 Recurrent budget Development budget Donor Assistance 	Budget constraints

APPENDIX II: MEL Plan for the SI Aquaculture Management and Development Plan 2018–2023

Reporting (Where will it be reported?)	MFMR Annual Report	1		MFMR / MPS annual reports	MFMR / MEHR annual reports
Responsible (Who will measure it?)	 MFMR Provincial governments Communities Farmers Institutions NGOs Regional organisations 	 MFMR Institutions Private sector Farmers Regional organisations 	 MFMR Regional organisations Institutions 	 MFMR Ministry of Public Service (MPS) Ministry of Finance and Treasury (MoFT) Ministry of Development Planning and Aid Coordination 	 MFMR MEHR Provincial governments SINU Vocational schools Regional organisations
Frequency (How often will it be measured?)	On-going	On-going	On-going	2021	On-going
Data Source (How will it be measure?)	 The training needs document approved Number of training programmes delivered Number of people trained 	 Training and development plan approved Number of institutions Number of trainees 	 Training and technology guideline approved Number of guide distributed Number of people with specialised skills Number of training programmes on technology transfer 	 Increase in number of staff members by 50% Number of aquaculture facilities and culture facilities Increase in budget by 50% 	 Number of training programmes Number of students Number of institutions
Target (What is the target situation)	Training needs docu- mented and imple- mented	Training and develop- ment plan developed for institutions, com- munities, farmers and private sector	Training and techno- logy transfer guide in place	Strengthen the pro- gramme	Aquaculture training programmes are offered at SINU and vocational schools
Baseline (What is the current situation?)	No training needs identified	No training and deve- lopment plan	No guides or proto- cols on transfer of technology	Institutional stren- gthening programme is in place	No training aqua- culture programmes in place
Indicators	• Training needs identified and delivered	Training plan developed and implemented	 Guide on training and technology transfer developed 	Aquaculture division strengthened	SINU and vocational schools offered aquaculture programmes
Objectives	Objective 1: To build and strengthen capacity for sustainable aquaculture	development and management in Solomon Islands			

Reporting (Where will it be reported?)	MFMR / MECDM annual reports	MFMR Annual Report				
Responsible (Who will measure it?)	 MFMR MECDM MECDMGeneral's Attorney General's Chambers Private sector Private sector Exporters NGOs Regional organisations 	 MFMR Private sector Exporters Institutions Regional organisations 	 MFMR Private sector NGOs Exporters Institutions Regional organisations 	 MFMR MECDM Ministry of Agriculture and Livestock (MAL) Provincial governments 	 MFMR Communities NGOs Regional organisations MECDM MAL 	 MFMR Attorney General's Chambers MECDM Provincial governments Private sector Institutions Regional organisations
Frequency (How often will it be measured?)	2022	2018	 2019 (for tilapia and seaweed action plan) Others: On-going 	On-going	2020	2022
Data Source (How will it be measure?)	 Aquaculture act and regulation in place 	 Updated plan approved 	 Number of action plans developed and approved 	 Quarantine protocols enforced Number of aquatic biosecurity incidences reported 	 Guide is approved Number of people using the guide 	 Aquaculture licences and permit documents in place Number of licences and permits issued
Target (What is the target situation)	Specific legislations and regulations in place for aquaculture	An updated plan	Priority commodities have action plans	Number of diseases report	Guides in place that are simple and easy to understand	Separate aquaculture licensing system
Baseline (What is the current situation?)	Regulations and legis- lation in place but has gaps	Aquaculture plan in place but needs to be reviewed	 Tilapia action plan in place but needs to be reviewed. No specific action plans for other commodities 	Aquatic biosecurity document in draft	No Guides on best practice in place	Licensing system in place for inshore, offshore and aqua- culture
Indicators	 Aquaculture legislation and regulations reviewed and updated 	 Aquaculture policy and plan reviewed and updated 	 Specific commodity action plans developed 	Low risk of aquatic disease	 Guides on best practices developed and implemented 	 Separate licensing system for aquaculture developed
Objectives	Objective 2: To promote good governance and best practice in sustainable aquaculture management and	development				

(What is the Data Source (How Frequency (How often Responsible Reporting (Where will situation) will it be measure?) will it be measured?) (Who will measure it?) it be reported?)	re sites • Number of On-going • MFMR aquaculture sites mapped • Provincial governments • Resource owners	Number of lease On-going agreements or lease registration documents	ua- A national On-going MFMR efor aquaculture centre • MDPAC haring completed and • MDPAC haring operational • MDPAC y and • Number of • Begional organisations operational • Number of • Institutions operational • Operational • Institutions	in- Number of On-going • MFMR MFMR / MDPAC annual ompo- investments • Ministry of reports Development and Planning and Aid Coordination (MDPAC)	modities • Commodities are farmed as per the list On-going • MFMR MFMR Annual Report exist farmed as per the list • Provincial governments • Communities
Target (target	All aquaculture sites are mapped	Land acquired and ready for develop- ment	A national aqua- culture centre for information sharing with hatchery and quarantine facilities	Aquaculture in- frastructure compo- nent is represented in the NDS	s A list of commodities by province exist
Baseline (What is the current situation?)	No map of aqua- culture activities	No land acquired for demonstration	No national aqua- culture centre and one sea cucumber hatchery at MFMR compound. Construc- tions of a quarantine and hatchery facility in progress	No prioritisation in the NDS	No list of commodities by provinces
Indicators	 A map of aquaculture development sites produced 	 Land acquired for demonstration purposes 	 National aquaculture centre and hatcheries operational 	 National Development Strategy (NDS) prioritises development of aquaculture facilities 	 National list of commodities by provinces
Objectives	Objective 3: To establish a conducive environment for	aquaculture sector development and growth as an option for economic	livelihood and food security opportunities		

Objectives	Indicators	Baseline (What is the current situation?)	Target (What is the target situation)	Data Source (How will it be measure?)	Frequency (How often will it be measured?)	Responsible (Who will measure it?)	Reporting (Where will it be reported?)
Objective 4: To promote and improve aquaculture	 Improved coordination and collaboration 	Collaboration, partnership and coor- dination need to be strengthen	Effective networking, partnership and col- laboration between MFMR and partners	 Number of agreements signed Number of meetings 	On-going	 MFMR All stakeholders Regional organisations 	
collaboration, partnerships and networking	 An aquaculture development committee is established 	No development committee	Development com- mittee established and functioning	 A committee formed with members Number of developments undertaken Number of meetings 	On-going	MFMR All stakeholders	
	 Look and learn programmes developed 	No look and learn activities	Look and learn pro- gramme in place and implemented	 Number of exchanges Number of farmers 	On-going	MFMR Farmers Private sector	
	 Aquaculture database established and operational 	A database for MFMR is in place	Specific database for aquaculture linked with MFMR main databases	 Databased in place Data collected, entered and stored 	On-going	 MFMR MoFT Regional organisations 	
	 Awareness programme on prioritised commodities developed and implemented 	Awareness on ad hoc basis	Awareness pro- grammes in place	 Number of programmes Number of communities and attendees Number of provinces Number of awareness materials 	On-going	 MFMR Communities Media Regional organisations 	

Objectives	Indicators	Baseline (What is the current situation?)	Target (What is the target situation)	Data Source (How will it be measure?)	Frequency (How often will it be measured?)	Responsible (Who will measure it?)	Reporting (Where will it be reported?)
Objective 5: To identify and establish markets	 Increase budget 	There is a budget, but it is not sufficient	Sufficient budget allocation	Increase in budget from current level	On-going	MFMRMoFTDonor partners	
for aquaculture commodities	Market links established by MFMR	No markets identified and linked	Farmers take benefit from local and inter- national markets	 Number of markets identified Number of farmers linked to markets Number of exports Increase in exports 	On-going	 MFMR Ministry of Commerce, Industry, Labour and Immigration (MCILI) 	
	 Market analysis survey carried out 	No survey	Market survey ana- lysis document pro- duced	 Market analysis survey report approved 	On-going	 MFMR Regional organisations Private sector Institutions 	
	 Aquaculture marketing strategy developed 	No marketing strategy	Marketing strategy document in place	 Marketing strategy approved and implemented 	On-going	• MFMR • All stakeholders	
	 Value-adding training provided 	No training on va- lue-adding	Value-added training in place	 Number of training programmes provided Number of staff members trained 	On-going	 MFMR Regional organisations Institutions 	
	 Microfinancing and training in place 	No microfinance and training	Farmers have access to microfinance sup- port and training	 Number of microfinance cases facilitated and number of training programmes provided 	On-going	• MFMR • MoFT • Donor partners	